## "AT" SERIES ELECTRIC BOILERS



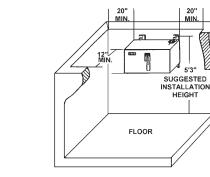
#### COMMERCIAL / RESIDENTIAL

### **FLOW RATES**

"AT" SERIES - 2 ELEMENT BOILER						
Minimum Flow Rate (GPM)*						
2.0						
2.7						
3.4						
4.1						

"AT" SERIES - 4 ELEMENT BOILER KW Capacity Minimum Flow Rate (GPM)\* 12 5.5 16 20 6.8 24 8.2

#### **"AT" SERIES BOILER DIMENSIONS BOILER LOCATION & CLEARANCE DIMENSIONS**



HEIGHT

.1			Dimensior	IS		Inlet & Outlet	Approx Shipping Weight		
.5	Α	В	C	D	E	Pipe Size	2 Element	4 Element	
.8 2	14 <sup>5</sup> /8"	<b>18⁵⁄</b> 8"	<b>9</b> <sup>1</sup> / <sub>32</sub> "	14 <sup>3</sup> /8"	<b>16</b> <sup>15</sup> / <sub>32</sub> "	11/4" NPT	62lbs	70lbs	
.2									

\*Flow rate based on 20°∆T

### **STANDARD 240V RATINGS**

"AT" SERIES - 2 ELEMENT BOILER										
Model	Boiler Size Nominal (KW)	Operating Voltage (AC)	Net Heat Output BTU/Hr	Power Input Watts	Total Heating Element Amps	Number Of Elements	Element Size (Watts)	Maximum Amperage Per Leg (1)	Suggested Wire Size (AWG)(2)(3)	Suggested Breaker (Amps)(3)
AT0623	6	240	20,472	6,000	25.0	2	3,000	31.0	8	40
AT0824	8	240	27,296	8,000	33.3	2	4,000	39.3	6	50
AT1025	10	240	34,120	10,000	41.7	2	5,000	47.7	6	60
AT1226	12	240	40,944	12,000	50.0	2	6,000	56.0	4	70
"AT" SERIES - 4 ELEMENT BOILER										
AT1243	12	240	40,944	12,000	50.0	4	3,000	56.0	4	70
AT1644	16	240	54,592	16,000	66.7	4	4,000	72.7	3	90
AT2045	20	240	68,240	20,000	83.3	4	5,000	89.3	2	100
AT2446	24	240	81,888	24,000	100.0	4	6,000	106.0	1	125
"AT" SERIES - MODULAR BOILER CONFIGURATIONS										
AT2800 (A	) 28	240	95,536*	_	_	-	_	_	_	-
AT3200 (B	) 32	240	109,184*	-	-	-	-	-	-	-
AT4000 (C	) 40	240	136,480*	-	-	-	-	-	-	-

- (1) Allows for 6A control and accessory load in addition to heat load.
- (2) Type "THW" wire, copper only, check local codes (sizes taken from C.E.C. Table 2 & N.E.C. Table 310-16)

(3) Actual wire and breakers need to be sized based on specific installation requirements an accordance with National Electrical Code (NEC), Canadian Electrical Code (CEC) and local codes (where applicable).

STANDARD EQUIPMENT: Painted Steel Jacket, Mounting Brackets, Neon Indicator Lights, Safety Limit Control (High Limit - Fixed Temp), Gasket, Heating Element, Control Board, RTD Sensor, Neutral Terminal Block, Ground Connection Lug, Relief Valve - 30 p.s.i., Temperature/Pressure Gauge, Cast Iron Heat Exchanger 2 or 4 Element, Control Panel Assembly 2 or 4 Element.

Electric Boilers with Breakers Include: Circuit Breaker 15A - 1 Pole, Circuit Breaker 40A - 2 Pole, and Load Center Assembly.

Electric Boilers with Power Block Include: Fuse Block, 10 amp Ceramic Fuse, and Power Distribution Block.



(A) 2 Piece Boiler System consisting of (1) AT1243 & (1) AT1644

- (B) 2 Piece Boiler System consisting of (2) AT1644
- (C) 2 Piece Boiler System consisting of (2) AT2045



### In Canada Contact:

554 Berlin Turnpike, Berlin, Connecticut 06037 Phone: 860-828-6513 • Fax: 860-828-3856 www.argoindustries.com • E-mail: info@ecrinternational.com

# ECR International Ltd. - Olsen Division

P.O. Box 900, 6800 Base Line, Wallaceburg, Ontario, Canada N8A 5E5 Phone: 519-627-0791 • Fax: 519-627-4719 Web: www.ecrltd.com • E-mail: info@ecrltd.com

RN#45153 31247800T

ed For 30 LBS

ASM





# **"AT" Series Electric Boilers Absolute Efficiency – Total Comfort!**

- 100% Fuel Efficient
- 2 Element Boiler Available in 4 sizes 6kw 12kw
- 4 Element Boiler Available in 4 sizes 12kw 24kw
- Available as a 2 Pc. Modular Boiler Configuration to support up to 40kw

An ECR International Brand Corporate Sales Office Phone: 877-386-5476 • Fax: 716-366-1209

THIS MODEL ENERGYGUIDE

EFFICIEN

Specifications subject to change without notice



### "AT" SERIES ELECTRIC BOILERS COMMERCIAL / RESIDENTIAL

- Power Block Or Integral Circuit Breakers For Maximum Installation Flexibility
- Proven One-Piece Cast Iron Heat Exchanger

# **ARGO "AT" Series Electric Boilers**



# **Absolute Efficiency – Total Comfort!**

Not only is the new Argo "AT" Series Electric Boiler 100% efficient, with operating temperatures from 90°F to 180°F, it's ideal for both low temperature radiant systems and standard hydronic heating in both residential and commercial applications!

### 2 or 4 Element Configuration & Modular Boiler Configuration

Designed for maximum versatility, the Argo "AT" Series features a 2 Element boiler available in four capacities from 6 kw to 12kw and a 4 Element boiler available in four capacities from 12kw to 24kw. The Argo "AT" Series can also increase its' capacity to 40kw by "stacking" two boilers together in a Modular Boiler Configuration.

### Circuit Breaker Load Center or Power Block

The "AT" Series is offered with a Circuit Breaker Load Center or Power Block. The Circuit Breaker Load Center incorporates an electrical protection system of factory-installed circuit breakers to protect each element and provide the added installation flexibility required to meet or exceed local codes.

### Microprocessor Based Control Board

The "AT" features an advanced Microprocessor Control which safely and efficiently controls the elements. Elements energize individually, with additional elements energizing as needed depending on demand. The start-up element is rotated so run time is balanced across all elements promoting longevity.

The "AT" Series utilizes a sensor connected to a probe in an immersion well to determine demand. This configuration relays water temperature back to the control board allowing the unit to efficiently maintain steady, even heat using only the elements necessary to satisfy demand. Thus the "AT" Boiler avoids the constant peaks and vallevs experienced by others relying on a timer system resulting in short-cycling of the elements that wastes energy and costs the user more in electricity.




### Installation, Operation and Maintenance

The Argo "AT" Series features - Diagnostic Indicator Lights, a 30 Second Pre-Purge, an Adjustable Temperature Set Point and Differential and a factory installed Circulator Relay plus on board power for an External System Circulator. Optional components such as Low Water Cut Off, Flow Switch, etc. are easily added via connections on the control board. The "AT" is available in one compact cabinet size for ease of installation. Safety features include Operating Limits with Back-Up. Redundant Relays Per Element and Audible Alarms/Fault Codes.

### Reliability

The Argo "AT" Series Electric Boiler features a one piece cast iron heat exchanger and a 20 Year Heat Exchanger Warrantv.

### **4 Element Electric Boiler with Breakers**



Circulator LED indicates operation when lit

Neutral Terminal Block

Self-diagnostic LED indicator - provides error code messages to identify any malfunctions and provide quick resolution.

**4 Element Electric Boiler with Power Block** 




COMMERCIAL / RESIDENTIAL

ELECTRIC BOILERS

"AT" SERIES

Cabinet interior and exterior features durable baked-on enamel finish.



Power Distribution Block